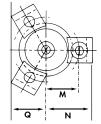
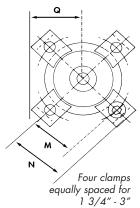


Demountable Pin Clamp Data

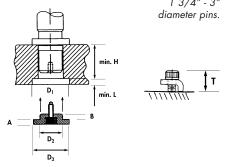
Diameter	Pillar Clamp Data										
	Rac	dius		Qty per	Catalog	Socket Head Cap Screws					
0	M	N	Q	Pillar	Number	S	T				
1″	13/16	1 1/8	7/8	3	6-90-1	$1/_4$ - 20 x $3/_4$	5/8				
1 1/4"	63/64	17/16	1			5. 10 7.	3/4				
1 1/2"	1 1/8	19/16	1 1/16	3	6-93-1	$\frac{5}{16} - 18 \times \frac{7}{8}$					
1 3/4"	1 19/64	1 3/4	1 3/8				2.				
2″	1 27/64	17/8	1 9/16	4		5. 10 7.					
2 1/2"	1 43/64	2 1/8	1 3/4		6-93-1	$\frac{5}{16}$ - 18 x $\frac{7}{8}$	3/4				
3″	1 59/64	23/8	1 15/16								



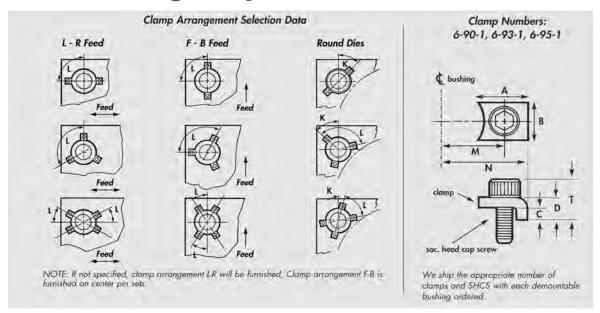
Three clamps equally spaced for 1" - 1 1/2" diameter pins.



Pin	Pillar Retaining Plug Data											
Diameter		min.	min.					Catalog				
0	D1	L	Н	Α	В	D2	D3	Number	Screw			
1″	1.50	.25	1.25	.20	.36	.99	1.49	6-08-35	3/8 - 16			
1 1/4"	1.75	.25	1.75	.20	.55	1.24	1.74	6-10-35	1/2 - 13			
1 1/2"	2.00	.25	2.00	.20	.55	1.49	1.99	6-12-35	1/2 - 13			
1 3/4"	2.25	.25	2.45	.20	.73	1.74	2.24	6-14-35	5/8 - 11			
2″	2.50	.25	2.70	.20	.73	1.99	2.49	6-16-35	5/8 - 11			
2 1/2"	3.00	.25	2.70	.20	.73	2.49	2.99	6-20-35	5/8 - 11			
3″	3.50	.25	3.15	.20	.93	2.99	3.49	6-24-35	3/4 - 10			



Demountable Bushing Clamp Data



	Nominal Diameter	Clamp Data											
APPLICATION		Location			Size			Clamp	Per	Screw			
	Bush. ID Pin OD	M	N	L	K	Α	В	С	D	No.	Unit	Size	T
	3/4"	25/32	1 1/64	90°	45°	15/ ₃₂	1/2	.125	7/32	6-95-1	2	1/4 - 20 x 5/8	15/32
Bushings,	1″	1 1/16	1 3/8	90°	45°	5/8	⁵ /8	.193	11/32	6-90-1	2	1/4 - 20 x 3/4	39/64
Demountable Shoulder and Short Shoulder	1 1/4"	1 7/32	1 17/32	- 120°	45°	25/32	5/8	.250	⁷ /16	6-93-1	3	⁵ / ₁₆ - 18 x ³ / ₄	3/4
	1 1/2"	1 3/8	1 11/16										
	1 3/4"	1 1/2	1 13/16	- 35 °	10° 5°	²⁵ / ₃₂	5/8	.250	⁷ / ₁₆	6-93-1	4	⁵ / ₁₆ - 18 x ³ / ₄	3/4
	2″	1 45/64	2 1/64										
	2 1/2"	2 5/64	2 ²⁵ / ₆₄	40°									
	3″	2 5/16	2 ⁵ /8	45°	0 °								